
## WELCOME TO Melbourne Domestic Airport Qantas Arrivals T1 & T2

PLEASE FOLLOW THIS STEP-BY-STEP GUIDE TO REACH THE SHUTTLE BUS PICK-UP LOCATION.




**Step 1:** Once you've collected your bags continue straight passing the set of escalators on your **LEFT** to a set of glass doors where you will **EXIT** the terminal.





**Step 2:** Continue **STRAIGHT** exiting the terminal and then turning **RIGHT.** 






## Step 3: Once outside continue RIGHT.






**Step 4:** Continue **STRAIGHT** until you reach the crosswalk on your **LEFT**.





Step 5: Making your way to the Hotel & Off Airport Buses Area continue STRAIGHT to cross the crosswalk.





**Step 6:** Making your way across the crosswalk continue to the **RIGHT** once you've reached the other side.





**Step 7:** Ignoring the crosswalk on your left continue straight following signs to the **Hotel & Off Airport Buses Area.** 





**Step 8:** Continue straight following signs to the **Hotel & Off Airport Buses Area.** You are now in the Shuttle Bus Pickup Area – Keep an eye out for our East Coast Car Rental Bus.





**Step 9:** The bus you are looking for will look similar to this one. If it isn't currently here it will be shortly. Thank you for choosing East Coast Car Rentals.



