
WELCOME TO THE Brisbane Domestic AIRPORT – Qantas Terminal

PLEASE FOLLOW THIS STEP-BY-STEP GUIDE TO REACH THE SHUTTLE BUS PICK-UP LOCATION.




Step 1: Once you've collected your bags EXIT the terminal through the glass doors at Baggage Carousel #2 making your way to the Skywalk.






Step 2: Exiting the terminal turn **RIGHT** making your way to the **Skywalk.**





Step 3: Continue STRAIGHT to access escalator to the Skywalk.





Step 4: Turning **LEFT** make your way up the escalator to the **Skywalk.**





Step 5: At the top of the escalator turn **RIGHT**.






Step 6: As you enter the Skywalk continue **STRAIGHT** following the signs to the **Train, Bus and Coach** area on your right hand side.






Step 7: At this sign turn RIGHT to follow the signs to the Bus and Coach Area.





Step 8: Take the escalator back to ground level following signs to the **Bus and Coach A-B** area.





Step 9: Continue **STRAIGHT** towards the information directory.





Step 10: You are now in the Shuttle Bus Pickup Area. Turn 180 degrees to wait for your Shuttle in the **Zone A Red.**





Step 11: The bus you are looking for will look similar to this one – please wait here while one of our welcoming drivers arrives.



