
## WELCOME TO THE MELBOURNE INTERNATIONAL AIRPORT

PLEASE FOLLOW THIS STEP-BY-STEP GUIDE TO REACH THE SHUTTLE BUS PICK-UP LOCATION.



**Step 1:** Once you've cleared customs head **STRAIGHT** towards T2 departures, you'll notice a glowing **MELBOURNE** sign on your

RIGHT.






Step 2: Continue STRAIGHT 200meters until you reach a VODAFONE shop and glass door exit on your left.






**Step 3:** Use the exit to your **LEFT** just past Vodafone.






Step 4: EXIT the building making your way to the crosswalk.






**Step 5:** Now that you are outside, cross the road looking for the **BLUE Group Charters** sign on your **LEFT.** 





Step 6: Once you have crossed the road continue LEFT towards the Hotel & Off Airport Buses pickup.





Step 7: Continue straight until you reach a brown sign that reads, Hotel & Off Airport Buses.





**Step 8:** You've made it! If someone isn't here already they will be shortly. Thank-you for renting with East Coast Car Rentals we hope you enjoy your time here in Melbourne.



